hexamethyl manganate [Li(tmed)]₂[MnMe₆] (3).¹² The +4 oxidation state of this species is confirmed by a magnetic moment of 3.9 μ_B and by the ESR spectrum, which shows a strong sextet at 340 mT (A_{Mn} = 0.0060 cm⁻¹) and a moderately intense "spin-forbidden" transition at 145 mT that are consistent with the presence of a nearly cubic ($D = \lambda = 0$) S = 3/2 ion.¹³ The X-ray crystal structure¹⁴ (Figure 1b) reveals an octahedral [MnMe₆²⁻] core that is capped by two "semi-face-bridging" Li-(tmed) cations; the molecular unit resides on a crystallographic inversion center. The average Mn-C distance of 2.12 Å is similar to those in MnMe₄(dmpe) of 2.08-2.12 Å, while the Li-H₃C-Mn contacts are divided into two short distances of 2.20-2.35 Å and one longer distance of 2.53 (2) Å. The coordination geometry about lithium may be best described as a distorted trigonal bipyramid, with C(7A) and N(2) in the axial positions.

Upon mixing solutions of the Mn^{II} and Mn^{IV} compounds [Li(tmed)]₂[MnMe₄] and [Li(tmed)]₂[MnMe₆] in a 1:1 ratio, comproportionation occurs to give the Mn^{III} pentamethyl man-

$$[\text{Li}(\text{tmed})]_2[\text{MnMe}_4] + [\text{Li}(\text{tmed})]_2[\text{MnMe}_6] \rightarrow 2[\text{Li}(\text{tmed})]_2[\text{MnMe}_5]$$

ganate [Li(tmed)]₂[MnMe₅] in nearly quantitative yield. Interestingly, however, the comproportionation reaction occurs relatively slowly ($t_{1/2} \sim 10$ min), presumably since methyl group transfer as well as electron transfer must take place. The three permethyl complexes form an unusual set of related organometallic species in three adjacent oxidation states.¹⁵

Preliminary results indicate that the tetravalent hexamethyl manganate, [Li(tmed)]₂[MnMe₆], reacts with internal acetylenes, RC=CR, to give low yields of methylated olefins, MeRC= CRMe. Such cis-alkylation reactions of acetylenes are formally similar to the cis-hydroxylation of olefins by reagents such as OsO_4 .¹⁶ The potential utility of high-valent organomanganese compounds as synthetic reagents for the specific functionalization of organic compounds is under further investigation.

Acknowledgment. We thank the National Science Foundation (Grant CHE 85-21757), the Office of Naval Research under their Young Investigator Award Program, and Lubrizol for a fellowship to R.J.M. In addition, G.S.G. is the recipient of an A. P. Sloan Foundation Research Fellowship (1988-1990). We also thank Dr. Scott Wilson, Charlotte Stern, and Connie Odle of the University of Illinois X-ray Crystallographic Laboratory for carrying out the crystal structure determinations.

Supplementary Material Available: Tables of atomic coordinates, thermal parameters, and bond distances and angles for 1 and 3 (11 pages); tables of final observed and calculated structure factors for 1 and 3 (12 pages). Ordering information is given on any current masthead page.

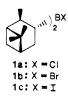
Enantioselective Ring Cleavage of meso-Epoxides with **B**-Halodiisopinocampheylboranes

N. N. Joshi, M. Srebnik, and Herbert C. Brown*

H. C. Brown and R. B. Wetherill Laboratories of Chemistry Purdue University. West Lafayette. Indiana 49707

Received May 2, 1988

Asymmetric synthesis starting from meso compounds is an increasingly important method for the preparation of optically active compounds. Various chemical¹ and enzymatic² procedures have been utilized for such transformations. Surprisingly, not much attention has been given to the enantioselective ring cleavage of meso-epoxides that would lead to several classes of important compounds. We now report the synthesis of optically active 1,2-halohydrins using B-halodiisopinocampheylboranes, Ipc_2BX (1a-c).



The cleavage of carbon-oxygen bonds with boron reagents, in particular with trihaloboranes, is a well-documented and established procedure.³ However, the high Lewis acidity of trihaloboranes and their tridentate nature can result in the unwanted rupture of bonds in compounds containing other sensitive functional groups. To increase the selectivity in carbon-oxygen bond cleavage, monohaloboranes in which two of the halogens on boron are replaced by alkyl,⁴ alkoxy,⁵ thioalkyl,⁶ or nitrogen containing⁷ groups have recently been introduced. Such reagents indeed are selective and could by the proper choice of substituents cleave specific C-O bonds.7 Recently Guindon and co-workers reported⁴ the stereospecific ring cleavage of various cyclic ethers with Bbromodimethylborane. Of particular consequence in the cleavage of epoxides with these type of reagents is the fact that the halohydrin products are consistent with a predominantly $S_N 2$ type mechanism proposed for such reactions.^{4,7,8} This suggests that the asymmetric version should proceed with a high degree of enantiotopic differentiation of the C-O bonds of suitable mesoepoxides. Recently, the enantioselective cleavage of cyclohexene oxide with thiols and azides in the presence of zinc or copper tartrates has been successfully accomplished.9 Except for this report, the cleavage of epoxides with chiral Lewis acids is an unexplored reaction. As part of our efforts in the field of asymmetric synthesis,10 we are currently exploring reactions involving boron based chiral Lewis acids. The present communication describes our investigations on the enantioselective ring opening of some meso-epoxides with B-halodiisopinocampheylboranes

- (2) Jakovac, I. J.; Goodbrand, H. B.; Lok, K. P.; Jones, J. B. J. Am. Chem. (1) Sakoras, 1.5., Goodorand, H. D., Eok, R. T., Soits, S. B. J. Am. Chem. Soc. 1982, 104, 4659.
 (3) Bhat, M. V.; Kulkarni, S. U. Synthesis 1983, 249.
 (4) Guindon, Y.; Therien, M.; Girard, Y.; Yoakim, C. J. Org. Chem. 1987, 52, 1680 and references cited therein.
- (5) Boekman, R. K., Jr.; Potenza, J. C. Tetrahedron Lett. 1985, 26, 1411.
- (6) (a) Williams, D. R.; Sakdarat, S. *Tetrahedron Lett.* 1983, 24, 3965.
 (b) Corey, E. J.; Hua, D. H.; Seitz, S. P. *Ibid.* 1984, 25, 3.
 (7) Bell, T. W.; Ciaccio, J. A. *Tetrahedron Lett.* 1986, 27, 827.
 (8) Parkee, R. E.; Isaacs, N. S. *Chem. Rev.* 1959, 59, 737.
- (9) (a) Yamashita, H. Chem. Lett. 1987, 525. (b) Yamashita, H.; Mu-

⁽¹¹⁾ Howard, C. G.; Girolami, G. S.; Wilkinson, G.; Thornton-Pett, M.;
Hursthouse, M. B. J. Chem. Soc., Chem. Commun. 1983, 1163–1164.
(12) Anal. Calcd for C₁₈H₅₀N₄Li₂Mn: C, 55.2; H, 12.9; N, 14.3; Li, 3.55;
Mn, 14.0. Found: C, 54.9; H, 12.8; N, 14.4; Li, 3.71; Mn, 14.1.
(13) (a) Hempel, J. C.; Morgan, L. O.; Lewis, W. B. Inorg. Chem. 1970, 0.2024 (J) Padrata Extra Chura Entry Chura Chura Chura 1974 (J)

^{9, 2064-2072. (}b) Pedersen, E.; Toftlund, H. Inorg. Chem. 1974, 13, 1603-1613.

⁽¹⁴⁾ Crystal data for 3 (T = 173 K): space group *Pbca*, with a = 12.386(4) Å, b = 13.358 (7) Å, c = 15.349 (7) Å, V = 2540 (4) Å³, Z = 4, $R_{\rm F} =$ (4) $R_{\rm wF} = 0.058$ for 115 variables and 909 unique data for which $I > 2.58\sigma(I)$ $R_{\rm wF} = 0.058$ for 115 variables and 909 unique data for which $I > 2.58\sigma(I)$. Hydrogen atoms were included as fixed contributors in "idealized" positions, and the carbon atoms of the [MnMe₆²⁻] unit were each disordered over two sites with relative occupancies of 0.56 (1) and 0.44 (1).

<sup>over two sites with relative occupancies of 0.56 (1) and 0.44 (1).
(15) Few other monomeric permethyl compounds of the transition elements</sup> have been structurally characterized: (a) Dempsey, D. F.; Girolami, G. S. Organometallics 1988, 7, 1208-1213. (b) Hope, H.; Olmstead, M. M.; Power, P. P.; Xu, X. J. Am. Chem. Soc. 1985, 107, 4337-4338. (c) Krausse, J.; Marx, G. J. Organomet. Chem. 1974, 65, 215-222. (d) Schumann, H.; Pickardt, J.; Bruncks, N. Angew. Chem., Int. Ed. Engl. 1981, 20, 120-121.
(e) Lauke, H.; Swepston, P. J.; Marks, T. J. J. Am. Chem. Soc. 1984, 106, 6841-6842. 6841-6843.

 ^{(16) (}a Jorgensen, K. A.; Hoffman, R. J. Am. Chem. Soc. 1986, 108, 1867–1876.
 (b) Johnson, C. R.; Barbachyn, M. R. J. Am. Chem. Soc. 1984, 106, 2459-2461. (c) Tomioka, K.; Nakajima, M.; Koga, K. J. Am. Chem. Soc. 1987, 109, 6213-6215.

^{(1) (}a) Nagao, Y.; Ikeda, T.; Yagi, M.; Fujita, E.; Shiro, M. J. Am. Chem. Soc. 1982, 104, 2079. (b) Osakada, K.; Obana, M.; Ikariya, T.; Saburi, M.; Yoshikawa, S. Tetrahedron Lett. 1981, 22, 4297. (c) Fujisawa, T.; Watanabe, M.; Sato, T. Chem. Lett. 1984, 2055.

⁽¹⁰⁾ For recent reviews see: (a) Brown, H. C.; Jadhav, P. K.; Singaram, B. In Modern Synthetic Methods; Scheffold, R., Ed.; Springer-Verlag: Berlin, 1986; Vol. 4, p 307. (b) Srebnik, M.; Ramachandran, P. V. Aldrichim. Acta 1987, 20, 9.

Table I.	Optically	y Active 1,2-Halohy	drins from <i>n</i>	neso-Epoxides and	B-Halodiisopinoca	mpheylboranes, ^d Ipc ₂ BX ^a
----------	-----------	---------------------	---------------------	-------------------	-------------------	--

entry	epoxide	1,2-halohydrin	x	% yield ^b	bp, °C/mmHg or mp, °C	$[\alpha]^{23} {}_{\rm D}^{0}$ (c 5, CHCl ₃)	$\% ee^{c}$ (1 <i>R</i> ,2 <i>R</i>)	abs config
1	cyclohexene oxide	ОН	Cl	70	75-80/15		22	d
2	-		Br	82	39-40	-26.9	84 (99) ^e	f
3		<i>``</i> ′′′′′××	I	89	44-45	-31.6	91 (100) ^e	g
4	1,4-cyclohexadiene	<u> </u>	Br	72	90-95/15	-42.0	63	h
5	monoepoxide		Ι	75	37-38	-141.8	95 (100) ^e	g
6	cyclopentene oxide	OHX	I	63	65-70/0.5	-5.8	52	с
7	cis-2-butene oxide	он х	Br	69	75-80/15	-3.4	61	h
8		OH X	I.	67	80-85/15	-15.3	78	h
9	cis-3-hexene oxide	OH X	Br	71	90-95/15	+2.5	50	h
10		\sim	I	75	60-65/0.5	+11.8	69	h

^a The superscript "d" indicates that the reagent is derived from (+)- α -pinene. ^b Isolated by column chromatography followed by crystallization, or bulb-to-bulb distillation. ^cAnalyzed as the corresponding acetates with Ni(HFB-1R-Cam)₂ capillary column. ^dBy analogy to the other examples. ^cOptical purity was upgraded by recrystallization from pentane. ^fBellucci, G.; Ingrosso, G.; Marioni, F.; Marsili, A.; Morelli, I. *Gazz. Chim. Ital.* **1974**, 104, 69. ^gDetermined by X-ray crystallography. ^hElucidated through the corresponding dehalogenated product. See text.

 (Ipc_2BX) ,¹¹ both enantiomers of which are readily available from either (+)- or (-)- α -pinene.

First we examined the reaction between cyclohexene oxide and ^dIpc₂BX (the superscript "d" indicates that the reagent is derived from (+)- α -pinene) under various conditions, i.e., temperature, solvent and molarity. Due to the labile nature of the products, a nonoxidative workup was developed (eq 1).

$$\bigcirc O \xrightarrow{d_{lpc_2BX}} \bigcirc OB^{d_{lpc_2}} \xrightarrow{(1) CH_3CH_2CH_2CH_0} \xrightarrow{(0)} (1) (2) (110CH_2CH_2CH_2) (1)} \bigcirc OH (1)$$

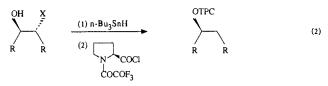
The course of the reaction was followed by ¹¹B NMR.¹² The reaction is very fast (<5 min) but proceeds with poor induction at 0 °C. Not surprisingly, an inverse relationship between enantiomeric excess (% ee) and the reaction temperature was found to exist. It was established that Ipc₂BCl, Ipc₂BBr, and Ipc₂BI require -78 °C/3 h, -100 °C/2 h, and -100 °C/0.5 h, respectively, to furnish good enantioselection. Furthermore, the reaction is independent of solvent or molarity. Since 1b and 1c provided superior results (at least in the case of cyclohexene oxide), we used these reagents subsequently for the preparation of optically active halohydrins (Table I).

In general [4.1.0]-oxaheptanes gave excellent initial optical yields of halohydrins.¹³ We also found that by simple recrystallization from pentane, these could be upgraded to products of essentially 100% ee. Cyclopentene oxide gave reduced chemical as well as optical yields. Simple acyclic epoxides were cleaved with optical inductions intermediate between those realized¹⁴ for

(14) No attempt was made to achieve optimum results.

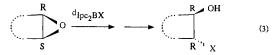
the oxides of cyclohexene and cyclopentene. The % ee of the halohydrins (as their acetates) was determined by using a chiral capillary GC column, Ni(HFB-1R-Cam)2.15

The absolute configuration of the cyclic halohydrins was determined where possible by X-ray crystallography. The absolute configuration of the acyclic compounds was elucidated as follows in eq 2. Dehalogenation with tributyltin hydride gave the known



secondary alcohols¹⁶ which were analyzed as their TPC derivatives¹⁷ by using capillary GC. Since the meso-epoxides are opened in an antiperiplanar manner, determination of the absolute configuration of one asymmetric center establishes the configuration of the other as well.

Of particular significance of this procedure is the fact that in addition to high optical induction,¹⁸ the bond cleavage occurs in the same absolute sense to furnish (1R,2R)-halohydrins in all cases examined, with ${}^{d}Ipc_{2}BX$.¹⁹ These results are consistent with the cleavage occurring in an anti manner with inversion at the S carbon of the meso-epoxides (eq 3). In addition, closure of the



acyclic chiral non-racemic halohydrins yields the starting compounds, viz., a cis-epoxide, which would not be the case had the opening proceeded in a syn manner (eq 4).

In conclusion, the present methodology demonstrates the feasibility of cleaving meso-epoxides in an enantioselective manner either at the R or S carbon by selecting the appropriate chiral organoborane reagents. The transformation is general, providing

the corresponding (1S, 2S)-halohydrins.

⁽¹¹⁾ Ipc₂BCl and Ipc₂BBr were prepared by passing HCl or HBr through a suspension of optically pure Ipc_2BH in pentane at 0 °C. Ipc_2BI was made by reaction with I2. All the reagents were recrystallized and stored as stock solutions in pentane.

⁽¹²⁾ The reaction is quenched with pyridine which coordinates with the unreacted haloborane ($\delta = 18-20$ ppm) and not with the borinate ($\delta \approx 54$ ppm) formed during the course of the reaction.

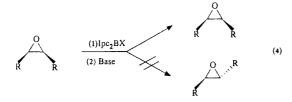
⁽¹³⁾ The preparation of (1R,2R)-(-)-2-iodocyclohexanol: A 100-mL flask protected with a positive pressure of nitrogen was charged with Ipc_2BI (11 mmol, 0.25 M in pentane). The solution was cooled to -100 °C and treated dropwise with cyclohexene oxide (10 mmol) dissolved in pentane (2 mL). After the solution was stirred for 0.5 h at -100 °C, the reaction was quenched by the addition of butyraldehyde (1.8 mL, excess). The mixture was allowed to warm gradually to room temperature and stirred for an additional 1 h. By that time ¹¹B NMR indicated clean formation of boronate [R*OB(OEt)]pc, $\delta = 31$ ppm]. The reaction mixture was diluted with pentane (50 mL) and treated with diethanolamine (12 mmol, 4 M in THF). After the solution was stirred for 0.5 h, the precipitated boronate-diethanolamine complex was filtered off and the filtrate was washed with water and brine and dried over anhydrous Na_2SO_4 . The solution was concentrated under reduced pressure, and the residue was purified by column chromatography followed by crys-tallization from pentane to provide the title compound (Table I, entry 3).

⁽¹⁵⁾ The column is available from: CC & CC (Capillary Column Com-plexation Chromatography), Postfach14, D7402, Kirchentellinsfort, F.R.G. The results of this study will be published separately. (16) Brown, H. C.; Ayyangar, N. R.; Zweifel, G. J. Am. Chem. Soc. 1964, 96, 2027

^{86, 397}

⁽¹⁷⁾ Hoopes, E. A.; Peltzer, E. T.; Bada, J. L. J. Chromatogr. Sci. 1978, 16. 556.

⁽¹⁸⁾ The origin of chirality in this transformation may be due to similar relative conformations of the two isopinocampheyl rings as was postulated for asymmetric hydroborations. See: Brown, H. C.; Jadhav, P. K.; Mandal, A. K. *Tetrahedron* **1981**, *37*, 3547. (19) The use of ¹Ipc,BX (derived from $(-)-\alpha$ -pinene) will obviously yield



highly valuable difunctionalized compounds in good to excellent enantiomeric purity from simple olefins. Synthesis of optically active halohydrins is but one of the many possible applications that we are currently exploring.

Acknowledgment. This work was supported in part by the Office of Naval Research. We thank Dr. Phil Fanwick for the X-ray crystallographic analysis.

Organometallic Chemical Vapor Deposition of III/V Compound Semiconductors with Novel Organometallic Precursors

Alan H. Cowley,*,[†] Brian L. Benac,[†] John G. Ekerdt,*,[‡] Richard A. Jones,** Kenneth B. Kidd,[†] James Y. Lee,[‡] and James E. Miller[‡]

> Departments of Chemistry and Chemical Engineering The University of Texas at Austin Austin, Texas 78712 Received April 14, 1988

Compound semiconductors such as gallium arsenide (GaAs) and indium phosphide (InP) are important materials used in the fabrication of microelectronic and optoelectronic devices. Several techniques have been employed for the preparation of thin films of these materials, including organometallic chemical vapor deposition (OMCVD) and molecular beam epitaxy (MBE).¹ The OMCVD method is often preferred for larger scale processes and typically involves the reaction of a group III trialkyl such as Me_3Ga , with AsH_3 or PH_3 at elevated temperatures (600-700 °C) (eq 1).²

$$Me_{3}Ga + AsH_{3} \rightarrow GaAs + 3CH_{4}^{\dagger}$$
(1)

Apart from the potential environmental, safety, and health hazards of handling pyrophoric and toxic reagents under these conditions, the conventional OMCVD methodology also suffers from stoichiometry control problems, impurity incorporation (particularly carbon), and unwanted side reactions. Moreover, the high temperatures involved can promote interdiffusion of layers which prevents sharp heterojunctions from being achieved.

Attempts to grow superior films by modifications of the OMCVD process include low-pressure OMCVD,³ plasma-enhanced OMCVD,⁴ rapid thermal OMCVD,⁵ and hybrid MBE-

T. J. Cryst. Growth, 1984, 68, 282 and references therein. Other recent examples of CVD processes include SiO₂ on ZrO₂ and TiO₂: Jin, T.; Okuhara, T.; White, J. M. J. Chem. Soc., Chem. Commun. 1987, 1248. TiC on Pyrex: Girolami, G. S.; Jensen, J. A.; Pollina, D. M.; Williams, W. S.; Kaloyeros, A. E.; Allocca, C. M. J. Am. Chem. Soc. 1987, 109, 1579. MB₂ (M = Ti, Z. HO or Dynamic Lances L. E. Pollina, D. M.; Girilami, C. S.; Janos, J. A.; Chem. Soc. 1987, 109, 1579. MB₂ (M = Ti, C. H. S.; C. S.; Jensen, J. A.; Commun. L. E.; Pollina, D. M.; Girilami, C. S.; Jensen, J. A.; Commun. J. E.; Pollina, D. M.; Cirilami, C. S.; Jensen, J. A.; Commun. 1987, 109, 1579. MB₂ (M = Ti, J. E.; Dellina, D. M.; Cirilami, C. S.; Jensen, J. S.; Kaloyeros, J.; K Zr, Hf) on Pyrex: Jensen, J. A.; Gozum, J. E.; Pollina, D. M.; Girolami, G. S. J. Am. Chem. Soc. 1988, 110, 1643. FeCo_x and FeCo_xOy on glass: Czekaj, C. L.; Geoffroy, G. L. Inorg. Chem. 1988, 27, 8.

(3) See, for example, papers on the First International Conference on MOCVD; J. Cryst. Growth, 1986, 551, 1 and references therein.

OMCVD systems.⁶ Several groups of workers have investigated the use of alternative sources of both the group III and group V components, e.g., Me_3P , Et_3P , t-BuPH₂,^{7,8} t-BuAsH₂,⁹ Et_2AsH ,¹⁰ and group III triethyl derivatives.^{11,12} The use of adducts such as Me₃In·PEt₃ and Me₃In·NMe₃ has also been explored.¹³ Adducts are less air sensitive than their components and are thus easier to handle and purify. However, the donor-acceptor bonds in the adducts are generally considered to be relatively weak compared to the other bonds present (such as Ga-C or As-H).14 Ultimately these bonds have to be broken in order to form the III/V material. Dissociation of the adduct and loss of stoichiometry can occur, and typically excess PH₃ or AsH₃ is required for the production of good quality films.¹⁵

The ideal chemical solution to the problem is to cause the III-V bond to be as strong as, or stronger than, the other bonds in the molecule such that under film growth conditions the bonds between the group III and group V elements remain intact while the other bonds are broken. The obvious way to strengthen the III-V interaction is to replace the donor-acceptor linkage by a twocenter, two-electron bond. Our initial studies have therefore focussed on the design and synthesis of organometallic molecules which feature σ bonding between the group III and group V elements.¹⁶ A further objective was to lower the deposition temperature by employing substituents that undergo facile hydrocarbon elimination.

We have found that compounds of type 1 are excellent single source precursors for the preparation of III/V compound semiconductor materials such as GaAs and InP under relatively mild conditions. A typical example is the use of $[Me_2Ga(\mu-t-Bu_2As)]_2$ as the single source for the production of GaAs films. Film growth conditions involve the use of a cold-wall reactor, H_2 or He as the carrier gas, maintenance of the saturator containing the organometallic source at 130 °C, substrate temperatures of 450 to 700 °C, and a total system pressure of 1×10^{-4} to 10 Torr.

- (4) Huelsman, A. D.; Reif, R.; Fonstad, C. G. Appl. Phys. Lett. 1987, 50, 206
- (5) Reynolds, S.; Vook, D. W.; Gibbons, J. F. Appl. Phys. Lett. 1986, 49, 1720.
- (6) Fraas, L. M.; McLeod, P. S.; Partain, L. D.; Weiss, R. E.; Cape, J. A. J. Cryst. Growth 1986, 77, 386.
 (7) Chen, C. H.; Larsen, C. A.; Stringfellow, G. B.; Brown, D. W.; Robertson, A. J. J. Cryst. Growth 1986, 77, 11.
- (8) Larsen, C. A.; Chen, C. H.; Kitamura, M.; Stringfellow, G. B.; Brown, D. W.; Robertson, A. J. Appl. Phys. Lett. 1986, 48, 1531
- (9) Lum, R. M.; Klingert, J. K.; Lamont, M. G. Appl. Phys. Lett. 1987, 50, 285.
- (10) Bhat, R.; Koza, M. A. Electronic Materials Conference, Amherst, MA 1986, June 25-27, Paper B1.

(11) Norris, P.; Black, J.; Zemon, S.; Lambert, G. J. Cryst. Growth 1984, 68, 437.

(12) Seki, Y.; Tanno, K.; Lida, K.; Echiki, E. J. Electrochem. Soc. 1975, 122, 1108.

(13) See, for example: Bradley, D. C.; Faktor, M. M.; Scott, M.; White, E. A. D. J. Cryst. Growth 1986, 75, 101.

(14) Zaouk, A.; Salvetat, E.; Sakaya, J.; Maury, F.; Constant, G. J. Cryst. Growth 1981, 55, 135

(15) See, for example: Haigh, J.; O'Brien, S. J. Cryst. Growth 1984, 68, 550 and references therein.

(16) Arif, A. M.; Benac, B. L.; Cowley, A. H.; Geerts, R. L.; Jones, R. A.; Kidd, K. B.; Power, J. M.; Schwab, S. T. J. Chem. Soc., Chem. Commun. 1986, 1543. Arif, A. M.; Benac, B. L.; Cowley, A. H.; Jones, R. A.; Kidd, K. B.; Nunn, C. M. New J. Chem., accepted for publication. There are few The Bi, Ham, S. of the St. Chem, accepted for proheetion. The are taken at the set of t J. Chem. Soc. 1965, 3241. More recently Wells and Beachley have reported compounds. See, for example: Wells, R. L.; Purdy, A. P.; McPhail, A. T.; Pitt, C. G. J. Organomet. Chem. 1986, 308, 281. Beachley, O. T.; Kopasz, J. P.; Zhang, H.; Hunter, W. E.; Atwood, J. L. J. Organomet. Chem. 1987, 325, 69. Pitt, C. G.; Purdy, A. P.; Higa, K. T.; Wells, R. L. Organometallics 1986, 5, 1266. Pitt, C. G.; Higa, K. T.; McPhail, A. T.; Wells, R. L. Inorg. Chem. 1986, 25, 2483. Wells, R. L.; Purdy, A. P.; Higa, K. T.; McPhail, A. T.; Pitt, C. G. J. Organomet. Chem. 1987, 325, C7. Purdy, A. P.; Wells, R. L.; McPhail, A. T.; Pitt, C. G. Organometallics 1987, 6, 2099-2105. To our knowledge there has been only one report of a III/V OMCVD study involving a c-bonded precursor. [Et₂Ga-PEt₂], has been used as a precursor for GaP: a σ-bonded precursor. [Et₂Ga-PEt₂]₃ has been used as a precursor for GaP: Maury, F.; Combes, M.; Constant, G.; Carles, R.; Renucci, J. B. J. Phys., Colloq. **1982**, (Cl), 347. Maury, F.; Constant, G. Polyhedron **1984**, 3, 581.

0002-7863/88/1510-6248\$01.50/0 © 1988 American Chemical Society

Department of Chemistry.

[‡]Department of Chemical Engineering.

^{(1) (}a) Chemical and Engineering News 1986, July 7, 34-48. (b) High (1) (a) Chemical and Engineering News 1986, July 7, 34-48. (b) High Technology 1986, July, 26-33. (c) National Photovoltaics Program Five Year Research Plan 1984-1988, May 1983, 11. Fahrenbuch, A. L.; Bube, R. H. Fundamentals of Solar Cells; Academic: New York, 1983; pp 335-346.
Birkmire, R. W.; Hall, R. B.; Phillips, J. E. Conf. Rec. IEEE Photovoltaic Spec. Conf. 1984, 17th, 882-886. (a) Ahrenkiel, R. K.; Kazmerski, L. L.; Matson, R. J.; Osterwalf, C.; Massopust, T. P.; Michelsen, R. A.; Chen, W.
S. Appl. Phys. Lett. 1983, 43, 658. (b) Thornton, J. A.; Cornog, D. G.; Hall, R. B.; Shea, S. P.; Meakin, J. D. Conf. Rec. IEEE Photovoltaic Spec. 1984, 17th, 781-785. Chem. Eng. Prog. 1985, May, 30. (2) Manasevit, H. M. Appl. Phys. Lett. 1968, 12, 156. See also: Nakanisi, T. J. Cryst. Growth, 1984, 68, 282 and references therein. Other recent